
# POLISHED collection

## GruppoNueva





Shine
Brighter,
Steal
the Scene

#### Symbol Interpretation



Perfect for Floors



WaterProof (Glazed Porcelain & Vitrified Tiles)



Perfect for Walls



Rectified



Smooth Matt



Anti-Slip



Gloss



scratch friendly



High Gloss



Random Design Pattern



Super Dark



Endless Design Pattern



Carving Matt



Minimum 3mm spacers recommended



Italian Gloss



Color Balance (Either V1/V2/V3)



## **GruppoNueva**<sup>™</sup>

# FUSION

A REFLECTION OF NATURE


The constant modernization of the industrial plants allows Grupponueva Ceramica to be a leader in competitiveness and in manufacturing capacity for all types of ceramic products. Against the paradigm that companies focused on the continuous improvement of productivity experience issues related to quality and design, at Grupponueva Ceramica we consider QUALITY and DESIGN fundamental pillars in our strategy, and this is demonstrated in


Tile design inspiration blooms from myriad sources, drawing from the world's tapestry of culture, nature's grandeur, and modern aesthetics. Each stroke of inspiration, be it from ancient mosaics or contemporary art, weaves into a symphony of patterns and hues. The pulse of urban architecture, and the eloquence of heritage meld seamlessly in our designs, creating an evocative narrative that enriches spaces with unparalleled elegance and depth.

Unveiling
visions,
shaping
spaces anew.

#### INDEX

#### **Polished Finish**





#### I N D E X


#### Polished Finish



#### I N D E X

#### Polished Finish





## POLISHED


COLLECTION

Polished tile designs exude an irresistible allure, boasting a smooth and reflective surface that captivates with its elegant gleam. These tiles, meticulously crafted, harness a sophisticated charm that effortlessly enhances any space. Their lustrous finish not only adds a touch of luxury but also amplifies the room's brightness by reflecting light, creating an illusion of expansiveness. Whether adorning floors or walls, polished tiles infuse a sense of refinement and timelessness, transforming interiors into captivating havens of modern sophistication and understated opulence.





### 


















## 












## 










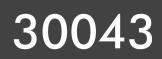






















## ARKLIGHT OCEAN










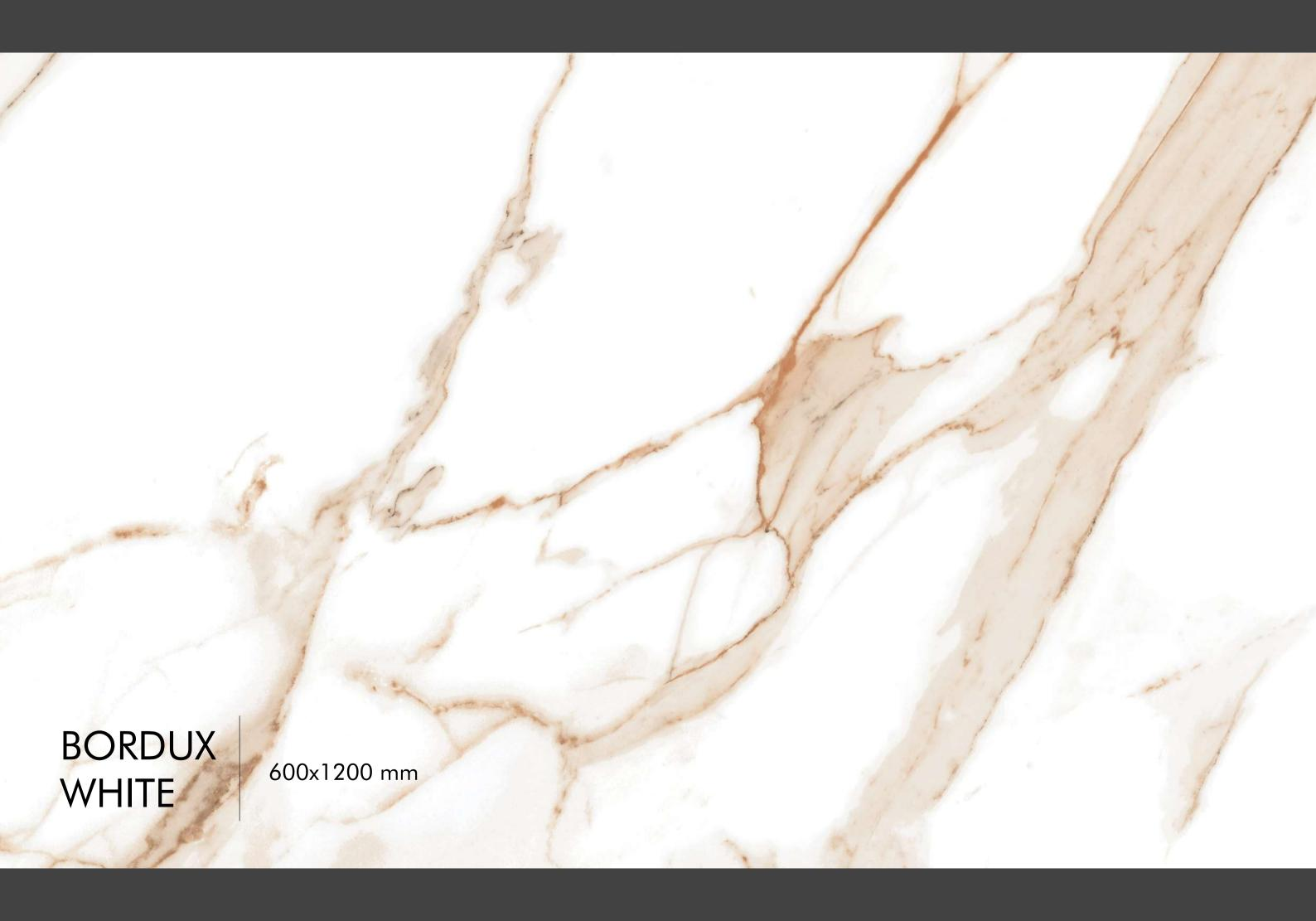


### **BONNIE WHEAT**













## BORDUX WHITE












#### **BURGAS WHITE**










# CALACUTTA CHERRY










#### CIFRA SUEDE



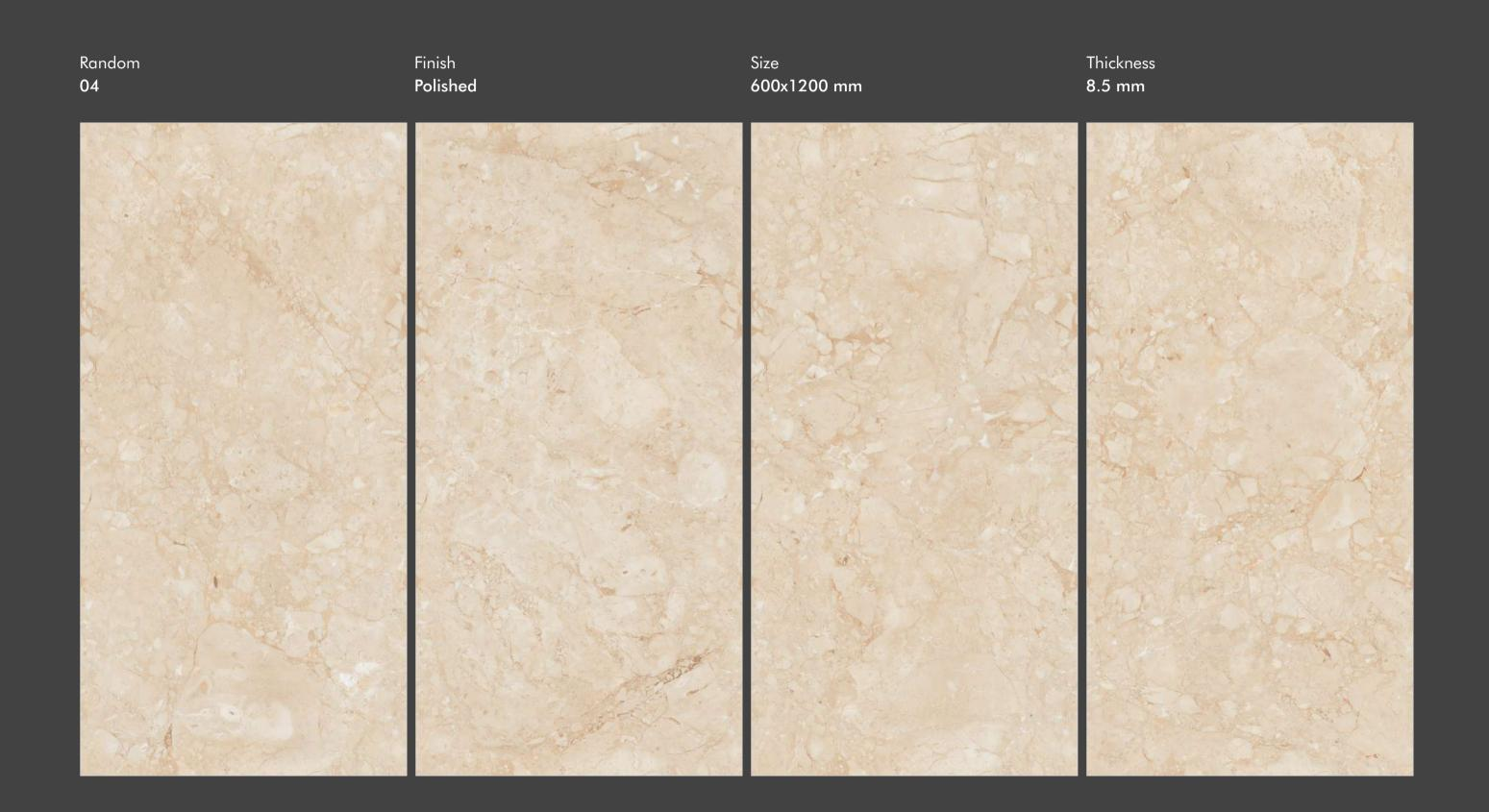






#### COLLINS BEIGE











600x1200 mm

## CORNING STATUARIO










#### COSMIC PINK












#### DELACOUR GREY












#### DYNA NATURAL












#### ELISTA GOLD











#### ELISTA LILAC












### ESTELLO GREY











#### ESTROMOS GREY




Finish Thickness Random Size 04 8.5 mm Polished 600x1200 mm



FLECTO ICE

# FLECTO ICE









### FLYRIS BERG











# FOREST WHITE





GRIBLONIX 600x1200 mm AQUA


# GRIBLONIX AQUA





GRIBLONIX

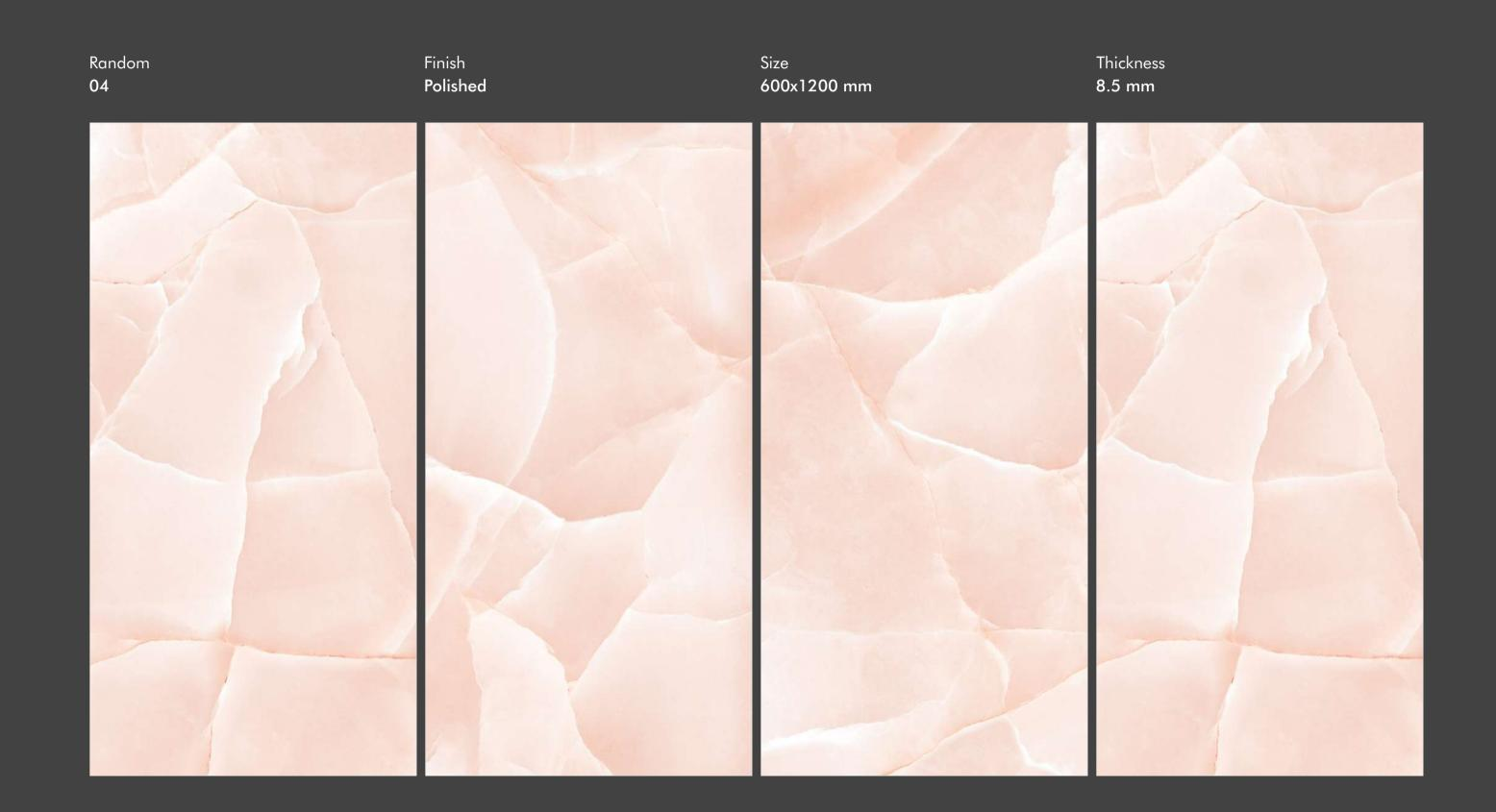
# GRIBLONIX GOLD





GRIBLONIX 600x1200 mm RED


### GRIBLONIX RED







#### JENIFER WHITE






LILIYANA BEIGE



#### LILIYANA BEIGE








LILIYANA GREY



#### LILIYANA GREY





LORENZO BEIGE



## LORENZO BEIGE











# LORENZO DOVE










# LUNA GOLD












# LUNA SILVER








MANOR BEIGE



# MANOR BEIGE






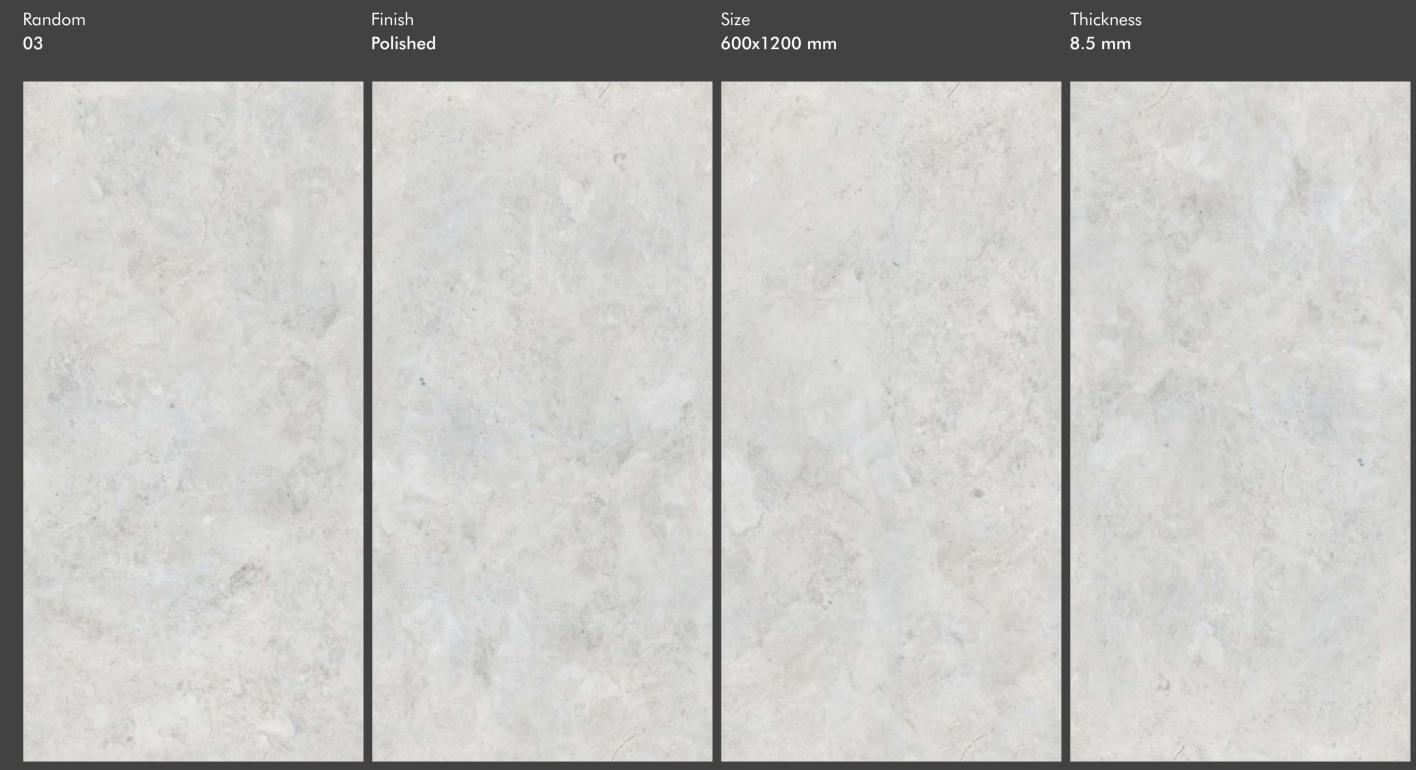



MANOR GREY



# MANOR GREY












# MELLOW STONE







# MELLOW TAN











# PARLATO BEIGE












## PERLATO SAHARA













# PULPIS GREY










# PULPIS WHITE






RIVA BEIGE



# RIVA BEIGE





RIVA IVORY



## RIVA IVORY

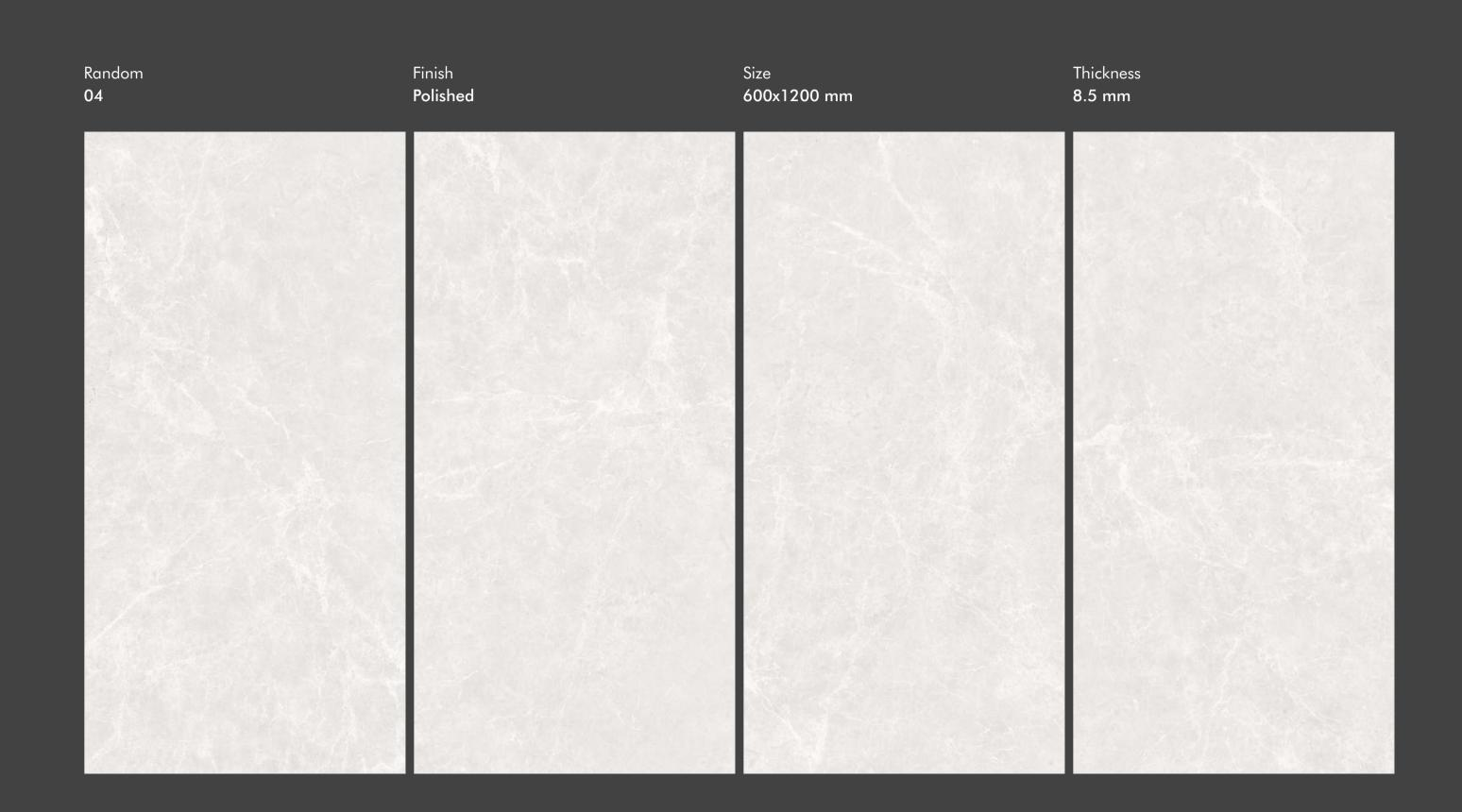




RIVA PEARL



### RIVA PEARL










# **ROCKER ASH**












# ROCKER GOLDEN












# ROCKER LIVID









SIERRA BEIGE

600x1200 mm



### SIERRA BEIGE








SIERRA LOFT

600x1200 mm



## SIERRA LOFT






SIERRA LOFT

**GruppoNueva**\*\*






Random

04

# SIERRA SEPIA

Finish

Polished











# SIERRA STONE











# SNOW QUARTZ













# TURGIS WINE












# ZAFRA ECRU












# ZAFRA GARNET







#### **Technical Character**



Lowest Maintenance Effort



Scratch Resistant



Fire Resistant



Residential Areas

Approach Area



Hotels & Restaurants



Parks & Outdoor



Hygienic Surface



Stain Resistant



Heat Resistant



Commercial Areas



School & Colleges



Public Places



Water Resistant



Impact Resistant



Frost Resistant



Hospitals



Religious Places



Railway Stations



Resistant to Bending



Shops & Malls





### Technical Specification

Test Description	Test Method	ISO Standard 13006 B1A Tiles	Value	
Length & Width	BS EN ISO 10545-2	± 0.6%	± 0.3%	
Thickness	BS EN ISO 10545-2	± 5.0%	± 3.0%	
Straightness Of Sides	BS EN ISO 10545-2	± 0.5%	± 0.3%	
Rectangularity	BS EN ISO 10545-2	± 0.6%	± 0.3%	
Surface Flatness	BS EN ISO 10545-2	± 0.5%	± 0.3%	
Water Absorption	BS EN ISO 10545-3	≤ 0.5%	≤ 0.05%	
→ Breaking Strength	BS EN ISO 10545-4	≤1300N	≤1500N	
Modulus Of Repture	BS EN ISO 10545-4	≤ 35N/mm²		
Resistance To Deep Abrasion	BS EN ISO 10545-6	 ≤ 175mm³	≤ 150mm³	
Liner Thermal Expansion	BS EN ISO 10545-8	≤9x10 <sup>-8</sup> °C1	≤7x10 <sup>-6</sup> °C¹	
Thermal Shock Resistance	BS EN ISO 10545-9	No Visible Defect	No Visible Defect	
Frost Resistance	BS EN ISO 10545-12	Frost Proof	Frost Proof	
Resistance To Chemicals	BS EN ISO 10545-13	No Visible Effect	No Visible Effect	

#### **GruppoNueva**\*\*

Test Description	Test Method	ISO Standard 13006 B1A Tiles	Value	
Resistance To Stains	BS EN ISO 10545-14	Manufacturer To State Class	Stains Removed Min Class <sup>2</sup>	
Colour Resistance	BS EN ISO 10545-16	No Damage	No Damage	
Colour Resistance To UV Light	DIN 51094	No Change in Colour	No Change in Colour	
Scratch Hardness ( MOH's Scale )	EN 101	≥6 MOH'S	≥7 MOH'S	
Surface Quality	BS EN 10545-2	Min. 95%	No Visible Effect	
Skid Resistance ( Friction Co-Efficient )	BS EN 10545-17	≥ 0.4	≥ 0.4	
Moisture Expansion	_	Nill	Nill	

#### **Packing Details**

Format Size	₹Thickness	₱Pcs/Box	∰Mq/Box	<b>∰</b> Kg/Box	∰Box/Pallet	∰Mq/Pallet	∰Kg/Pallet
600x1200mm	8.5mm	2 pcs.	1.44	27 Kg.	32	46.08	30 Kg.

DISCLAIMER: We tiles reserve the right to deleted and amend either totally or partially, any of the colors, shape, sizes, references and other technical specification contained in this catalogue at anytime. The colors shown of tiles in this catalogue are purely illustrative and limited to printing process. Please referactual sample before final selection. The details of sizes, colors, references should be verified for typographical errors.

#### **GruppoNueva**\*\*

8-A, Lakhdhirpur Road, Beside Narmada Canal, Morbi, Gujarat 363 642

+91 82382 38275 www.grupponueva.com

hello@grupponueva.com